



### Leasing Analysis 2020

Content

### **Management Summary**

### **Study Design**

### Analysis Part I: FleetBase® Profile evaluation

- Leasing shares: Total, by industry, by region
- Leasing shares: Car brands
- Competition analysis: Penetration (total and by region)

### **Analysis Part II: Ad-hoc Survey**

- Additional module: Annual mileage (including changes due to COVID 19)
- Leasing period by industry, hierarchical level, etc.
- Services incl. customer satisfaction evaluation for consulting, contract processing etc.
- Powertrain Trends in fleets



### Leasing 2020: Exclusive insight

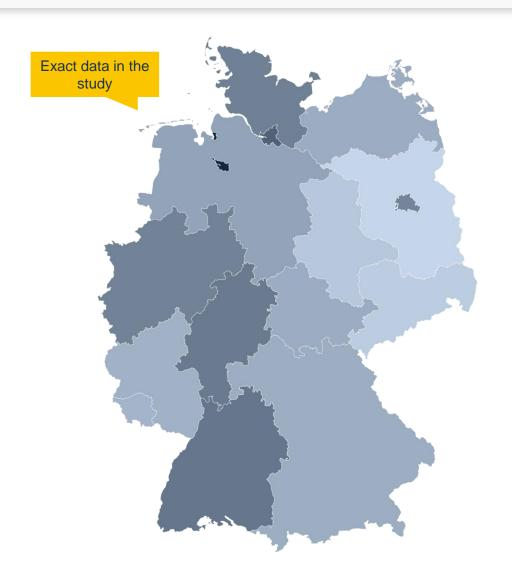
### Overview cars & vans

	Share 1		Share 2		Share 3		
Fleet size	Share of leasing fleets		Share of leased cars & leased vans in all fleets		Share of leased cars & leased vans in fleets that lease		
	2020	2019	2020	2019	2020	2019	
1-4 cars & vans							
5-9 cars & vans							
10-49 cars & vans	You will find all data in the analysis						
50-99 cars & vans							
100+ cars & vans							
Total	x%	55.7%	х%	48.6%	x%	67.9%	

- Share 1: Share of fleets leasing at least one car and / or van in the fleet
- Share 2: Share of leased cars and vans in relation to the total number of cars and vans in all fleets
- Share 3: Share of leased cars and vans in fleets that lease cars and/or vans

# Leasing 2020: Leasing shares by region

Overview cars & vans, share 2: Share of leased cars and vans in relation to the total number of cars and vans in all fleets



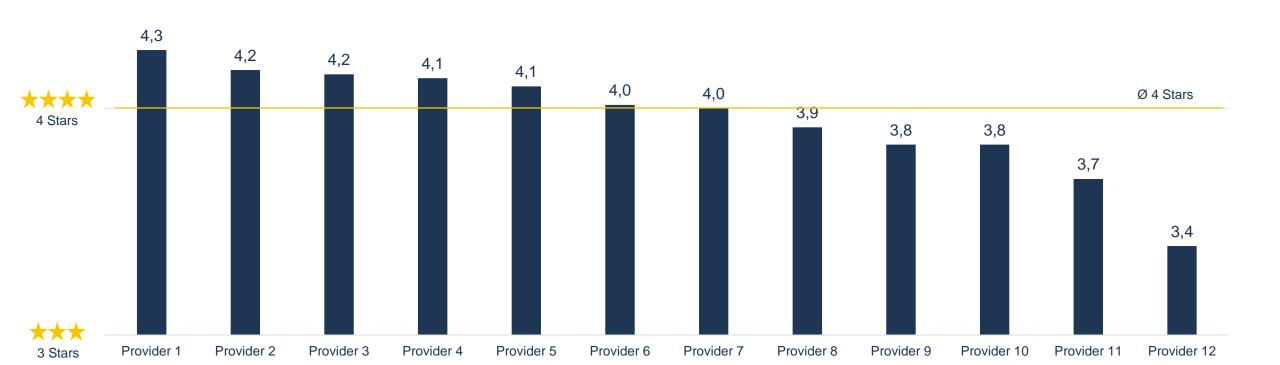
Detailed explanations and interpretations for each chart can be found in the analysis

- Description & Interpretation Text 1
- Description & Interpretation Text 2
- Description & Interpretation Text 3

# Leasing 2020: Exclusive insight

How satisfied are you overall with your leasing partner?

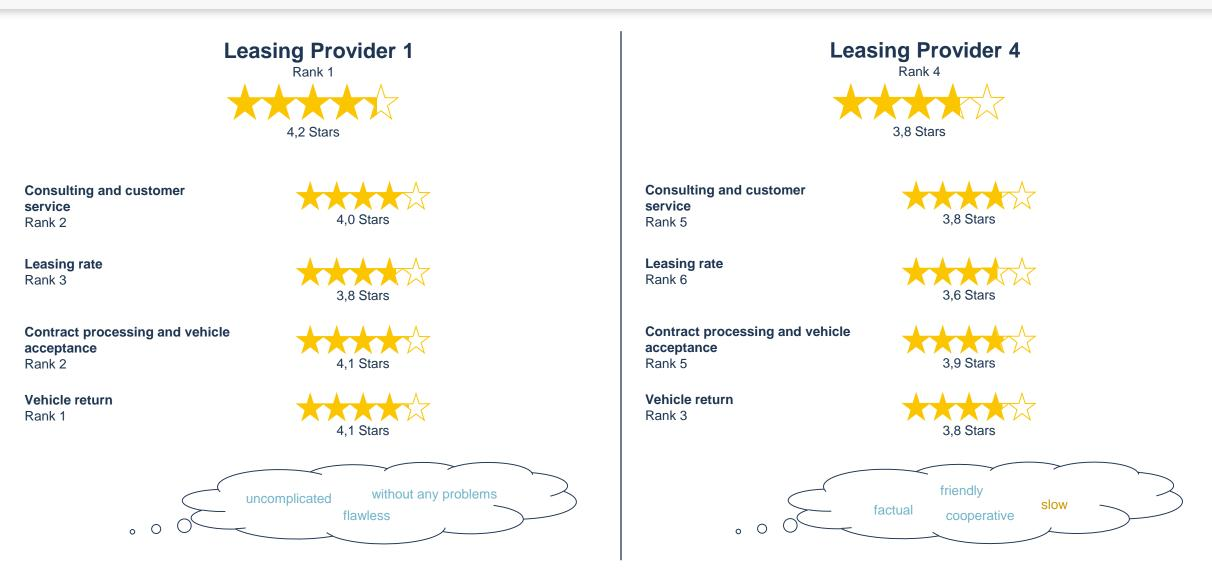






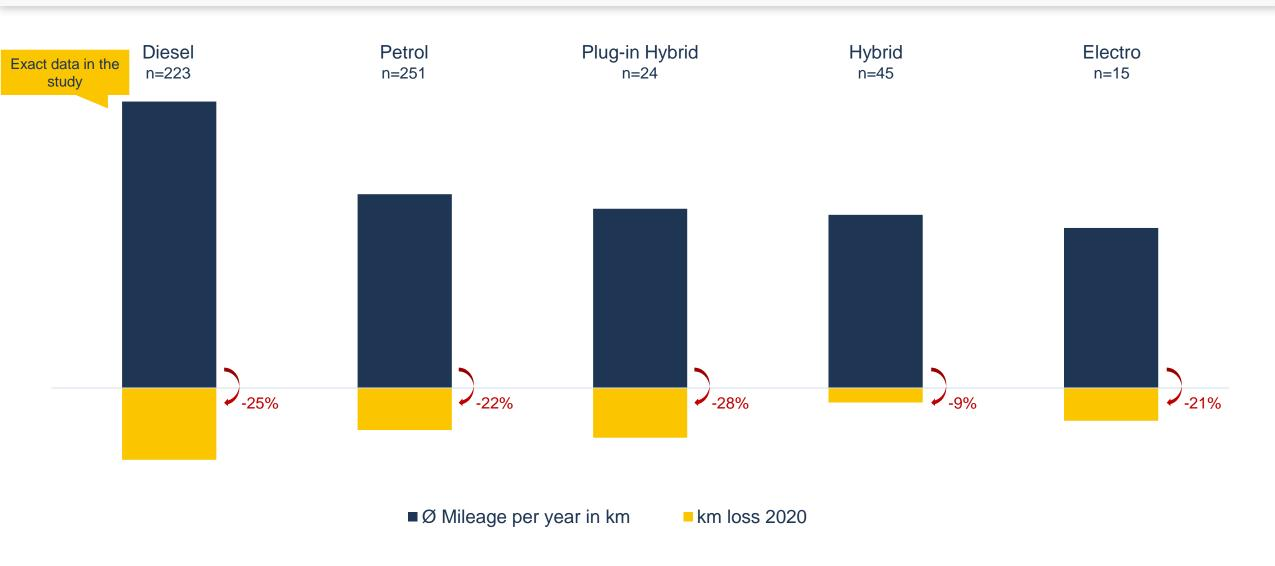
### Leasing 2020: Exclusive insight

How satisfied are you with the individual components at your leasing partner?



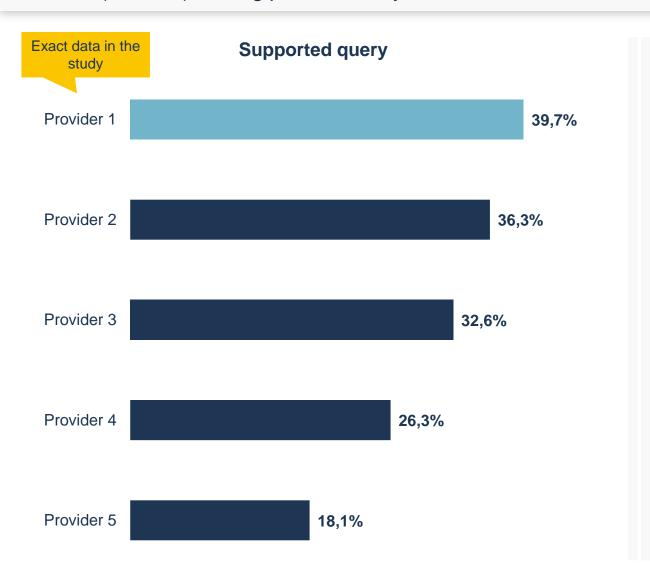
# Leasing 2020: Exclusive insight - Mileage

How many kilometers will you cover with your company car in the current calendar year (2020)? How many kilometers would you have covered in 2020 without the effects of the Corona pandemic?



### Private Leasing: Exclusive insight - Awareness of leasing providers

Which (of these) leasing providers do you know? Aided and unaided familiarity.





# More than every **third person** knows none of the 19 Leasing providers

Men know significantly more leasing providers than women

### Leasing Analysis 2020: Module and cost overview

Topics, scope and costs of our modules

	Leasing Analysis 2020	Mileage Analysis 2020	Private Leasing 2020
Module Name	Basis	Mileage	Private Leasing
Focus	Fleet Leasing	Mileage per fuel type	Private Leasing
Content	Profile evaluation + ad-hoc survey of fleet managers	Ad-hoc survey company car driver	Ad-hoc survey of private motorists
Sample size	17.800 Profile + 325	561	1.027*
Number of Pages	70	15	30

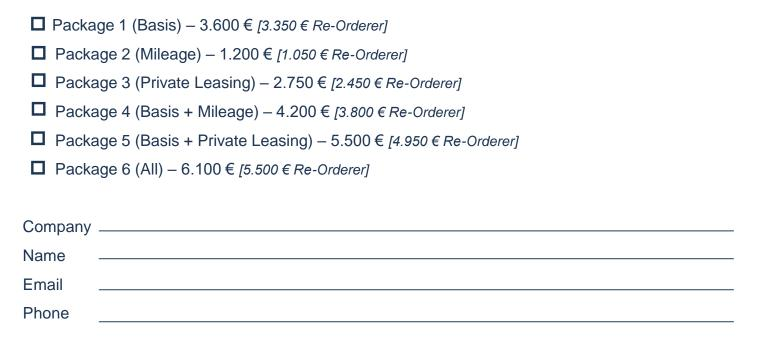
\*Data from 2019

Package Name	Content	Cost	Re-order	Early Bird
Package 1	Basis	3.600€	3.350€	3.400€
Package 2	Mileage	1.200€	1.050€	1.150€
Package 3	Private Leasing	2.750 €	2.450€	2.600€
Package 4	Basis + Mileage	4.200 €	3.800€	4.000€
Package 5	Basis + Private Leasing	5.500€	4.950€	5.200€
Package 6	All	6.100 €	5.500€	5.800€



### Leasing Analysis 2020: Order Form

### Order online here





Leasing Analysis 2020 will be delivered from week 46 as a pdf document. The right of use is limited to own internal use. Any duplication, distribution (including passing on to consultants or agencies), making publicly available or editing requires approval Our general terms and conditions and data protection conditions apply. These are available at <a href="https://www.dataforce.de/en/general-terms-and-conditions/">https://www.dataforce.de/en/general-terms-and-conditions/</a>.

### Signature/ Stamp

Dataforce Verlagsgesellschaft für Business Informationen mbH Hamburger Allee 14 60486 Frankfurt am Main, Germany Phone +49 69 95930-233

Fax +49 69 95930-333

Email stefan.behringer@dataforce.de

DATAFORCE